

Review

# The Writing Process



prewrite

write

revise

edit

publish











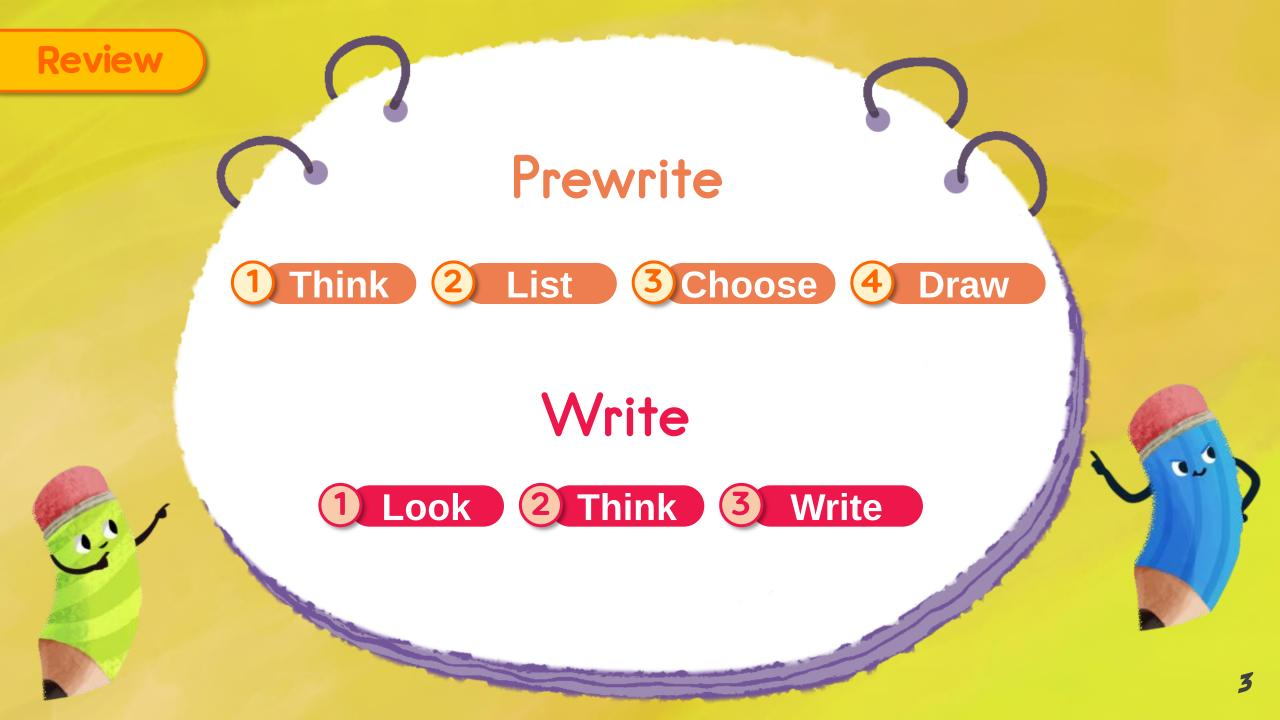
Plan your writing.

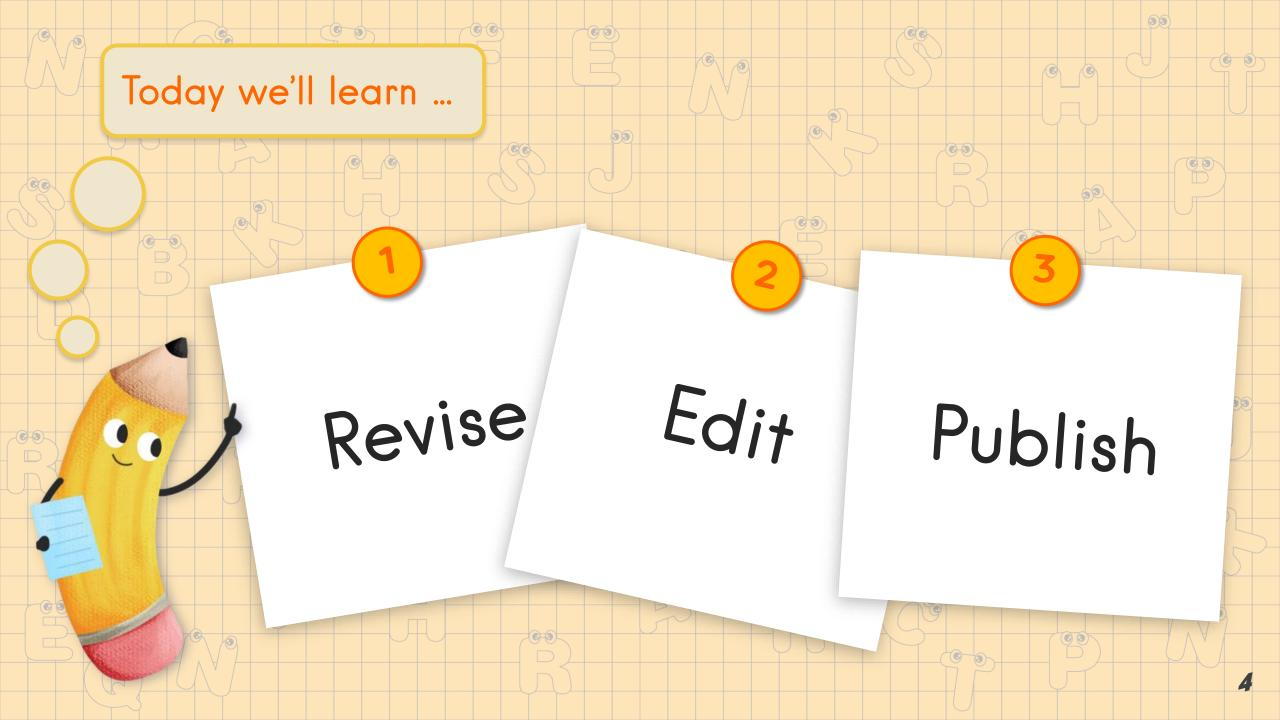
Write your first draft.

Change your writing to make it better.

Check your writing.

Share your writing.





Prewrite P

Write

Revise

Edit

Publish

Revise means

making some changes to make your writing better!

How do we revise it and make it better?





I saw a butterfly. the butterfly landed on my nose It tikld me.

Prewrite **•** 

Write

Revise

Edit

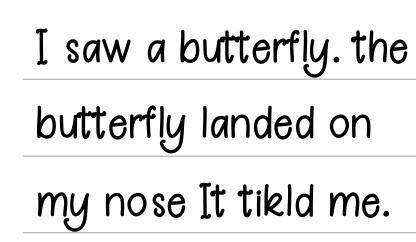
Publish



Read your draft to a partner and listen to suggestions.



Do you have any ideas to make it better?



How about adding some describing words?



Describing
words makes a
clearer picture
in our mind!

1 have a puppy.



I have a <mark>black</mark> puppy.

2 I see a flower.



I see a **beautiful** flower.

Prewrite >

Write

Revise

Edit

Publish

#### Change

Change your writing to make it better!



What describing word is added?



I saw a butterfly. the

butterfly landed on

my nose It tikld me.









**Publish** 



means

check your writing and correct the mistakes!

How do we edit?



I saw a butterfly. the

butterfly landed on

my nose It tikld me.











#### Read Again & Check

Read the revised writing again. Are there any mistakes?



I saw a butterfly. the butterfly landed on my nose It tikld me.











Revise 🕟

Edit

Publish

#### Correct

Correct all the mistakes in the writing.



I saw a butterfly. the butterfly landed on tickled my nose. It tikld me.





✓ Spelling

Prewrite

Write

Revise

Edit

Publish

**Publish** 

means to

make a final copy and share your writing with others!

How do we publish?



yellow T saw a butterfly. the

butterfly landed on tickled

my nose. It tikld me.

Prewrite



Revise

Edit

Publish

#### Give it a title

Think of a good title for your writing.





I saw a yellow butterfly.

The butterfly landed on my nose. It tickled me.

Can you help me with the title?

Prewrite



Revise

Edit

Publish

#### **Publish**

Write a neat, correct copy of the writing, add a picture, and then share.



# My Butterfly



I saw a yellow butterfly.

The butterfly landed on my nose. It tickled me.

Now I can show my writing to friends!

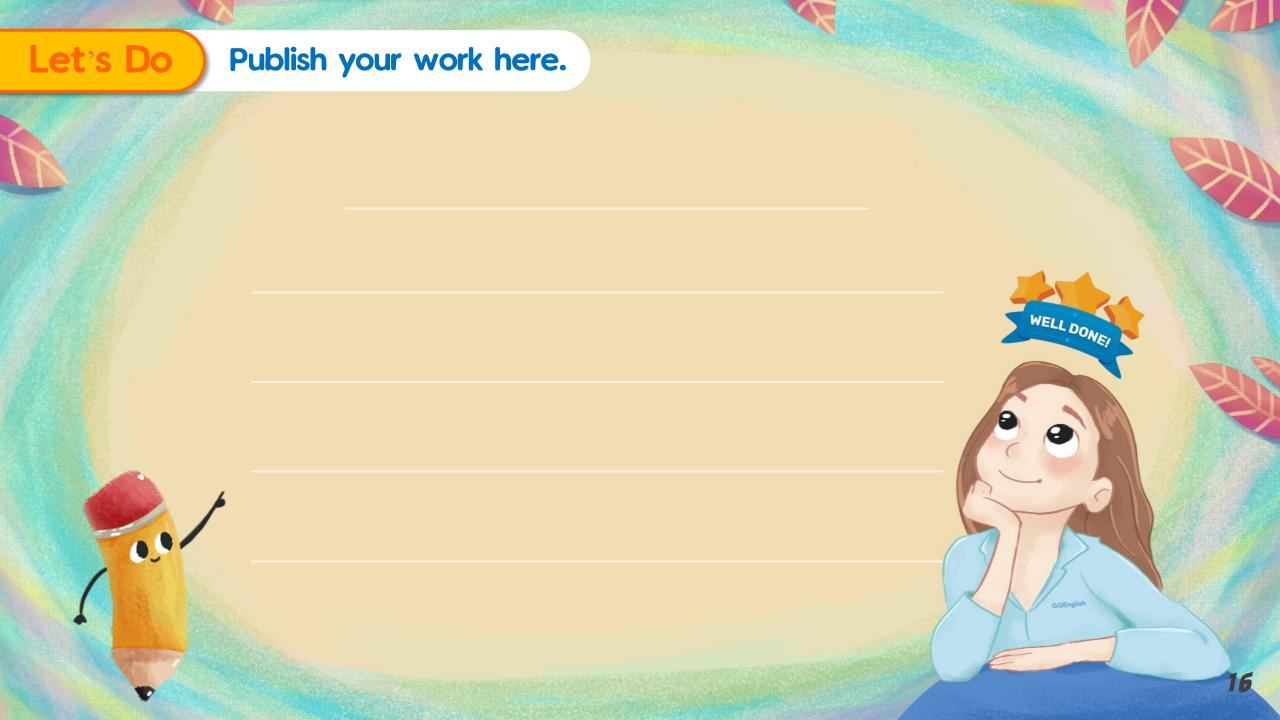


#### Revise and edit your first draft.

Open the screenshot you finished last time.

Revise and edit it with your teacher.





Wrap Up



Worksheets: P7

## Revise

- Read
- 2 Talk
  - 3 Change

## Edit

- 1 Read again 2 Change 3 Correct

# Publish

- Give it a title 2 Make a final copy