

Descriptive Writing



Where were we last time?



In our last lesson, Alice revised her first draft.

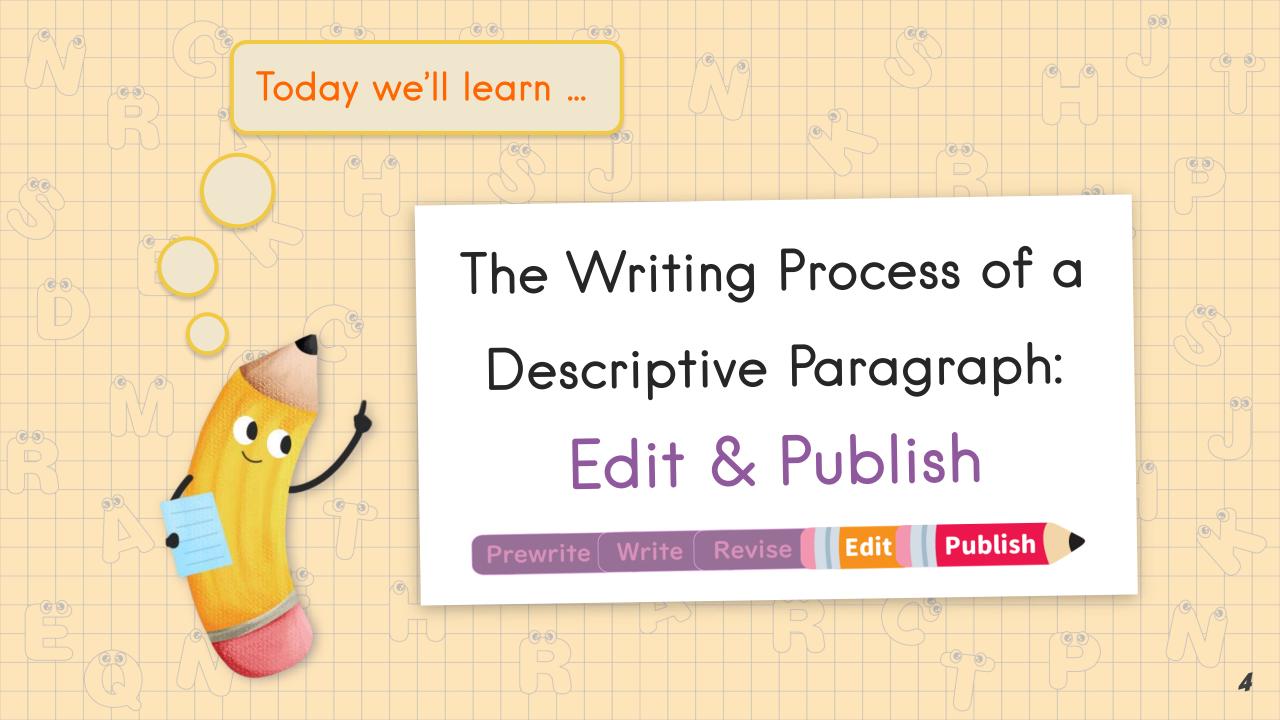


Waffles are for breakfast.

They are brown with square holes.

^strawberrys sit on top.

Waffles smell toasty.
They make a crunchy sound



How do we edit?

Step 1: Read

Alice reads her sentences.



Waffles are for breakfast.

They are brown with square holes.

√strawberrys sit on top.

Waffles smell toasty.

They make a crunchy sound

Let's Learn

Step 2: Check

Have you found some mistakes of capital letters, end marks, and spelling?




Waffles are for breakfast.

They are brown with square holes.

^strawberrys sit on top.

They make a crunchy sound





Let's Learn

Step 3: Change

Alice marks out the mistakes and corrects them.




Waffles are for breakfast.

They are brown with square holes.

Juicy strawberries strawberrys sit on top.

They make a crunchy sound.



Let's Learn

Alice made a neat copy of all the changes.



Do you think it's ready to be published?

Waffles are yummy for breakfast. They are brown with square holes. Juicy strawberries sit on top. Waffles smell toasty. They make a crunchy sound. Waffles are delicious!

How do we publish it?

2 Indent the first sentence.



Delicious!

Waffles are yummy for breakfast.

They are brown with square holes.

Juicy strawberries sit on top.

Waffles smell toasty. They make

a crunchy sound. Waffles are

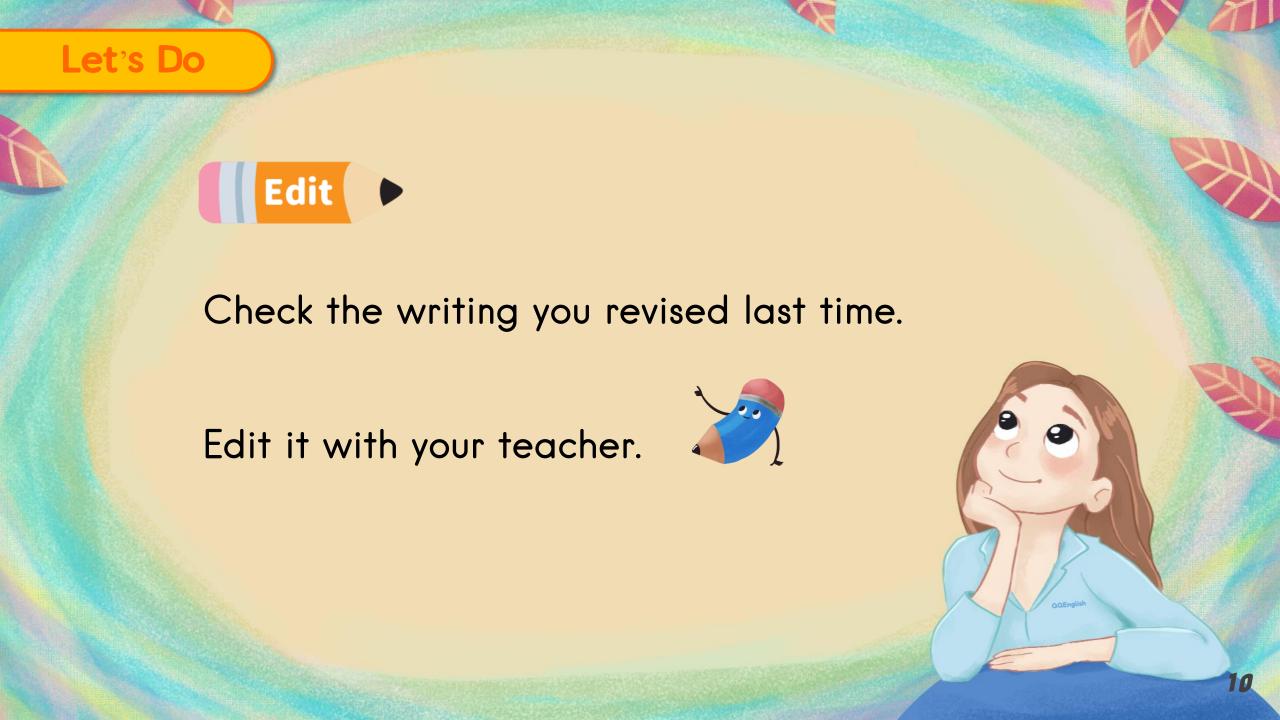
delicious!



1 Skip the first line for a title.

3 Copy all the corrected sentences.

You may add a drawing.





Descriptive Writing



Prewrite

Write

Revise

Edit

Publish



- **Capital Letters**
- End marks
- Spelling

- Title
- Indent
- A neat copy