

Descriptive Writing

Prewrite

Write

Revise

Edit

Publish

Choose your topic.

Think → List → Choose



Gather your ideas.

Think → Write (on a sensory chart)

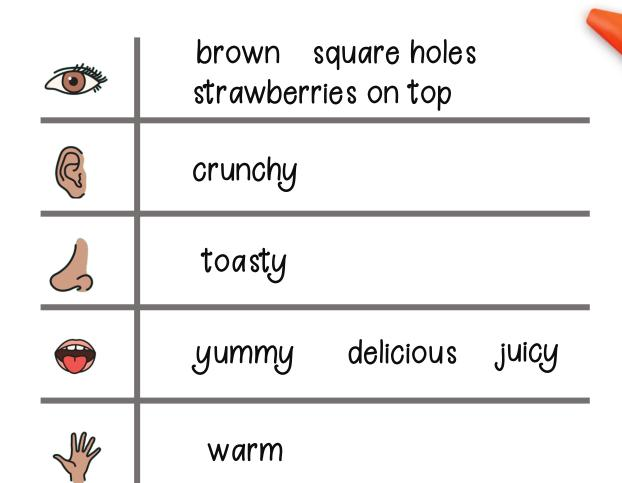


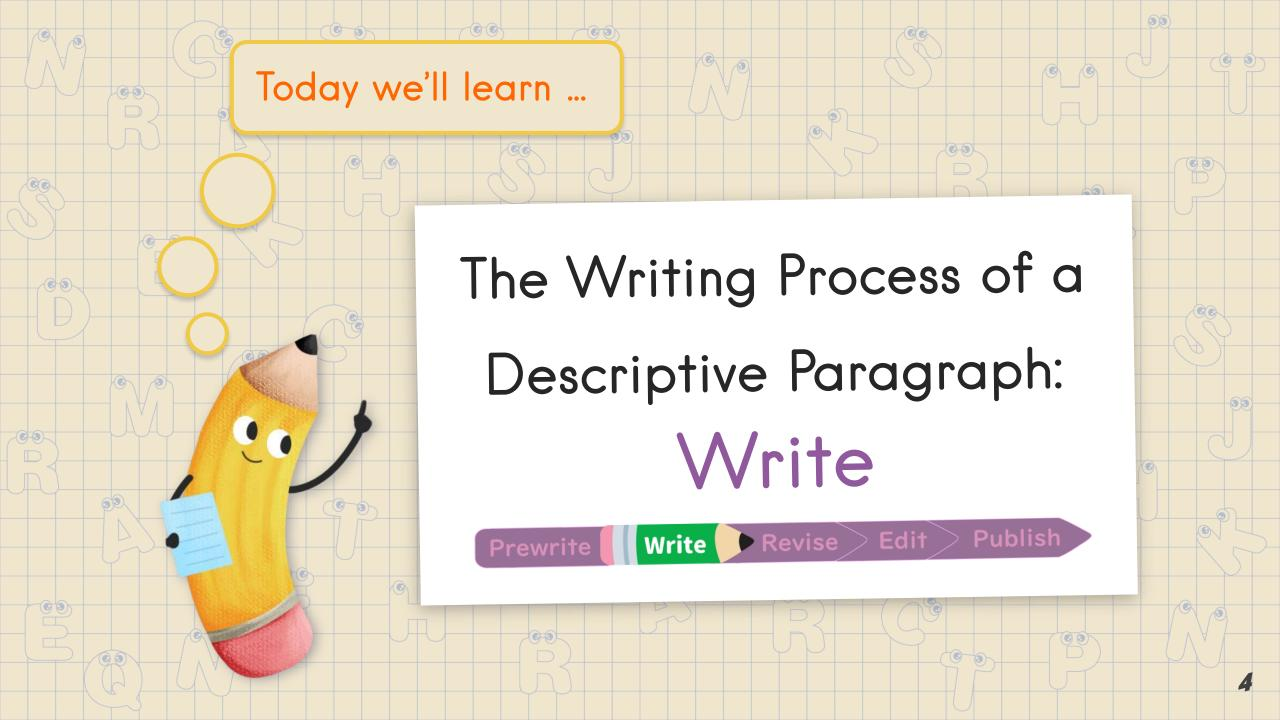
Where were we last time?



In our last lesson, Alice thought about her topic and made a sensory chart.







Let's Learn

How do we write a descriptive draft?



Step 1: Begin

Alice needs to write a beginning for her topic.

Waffles are ...

Can you give her some ideas?



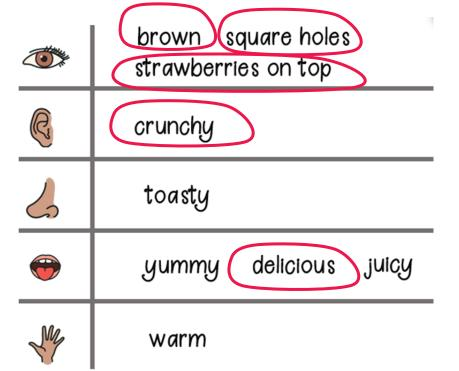






Step 2: Choose

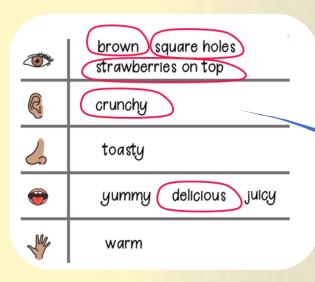
Alice chooses words from her sensory chart.



Read and understand these words.

33

Let's Learn



Step 3: Write

Alice uses the words she chose to write a draft.

Waffles are for breakfast.

They are brown with square holes.

strawberrys sit on top.

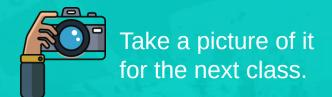
They make a crunchy sound

Waffles are delicious!

Can you find out \
how she uses
these words?



Let's Do



Open the screenshot you finished last time!



1 Think of a beginning for your topic.

2 Choose words
in your sensory
chart and use
them to write
sentences.



Descriptive Writing



Prewrite

Write

Revise

Edit

Publish



Begin

Choose and Write

Think of a beginning for your topic.



Choose some words in the sensory chart and use them to write sentences.

